

Certificate of Analysis

Reference Material - Primary Standard

Product Name: Ramelteon 1.0 mg/ml in Acetonitrile

Catalogue Number:	LGCAMP3666.00-11	
Lot Number:	107226	Q
CAS Number:	196597-26-9	
Molecular Formula:	$C_{16}H_{21}NO_2$	
Molecular Weight:	259.34	
Solvent:	Acetonitrile	
Volume per Ampoule:	Not less than 1 ml 1	
Long-term Storage:	-18 °C, dark	

Expiry Date: November-2018 Intended Use: The primary aim of this material is for identification, calibration and quantification.

Component	Concentration ("as is")	Uncertainty	
see product name	1.000 mg/ml 2	$U = 0.005 \text{ mg/ml}^{-3}$	
Uncertainty of the concentration is expressed as an expanded uncertainty in accordance with ISO 17025 and Guide 34 at the about 95 % level of confidence using a coverage factor of k = 2 and has been calculated by statistical analysis of our production system and incorporates uncertainty of the purity, material density and balance and weighing technique.			
Concentration based on material weighings and material purity factor (assay of the neat material).			

The solution's concentration and homogeneity are verified by independent method.

LGC certifies that this standard meets the specification stated in this certificate and warrants this product to meet the stated acceptance criteria through the retest date when stored unopened as recommended. Product should be used shortly after opening to avoid concentration changes due to evaporation. Warranty does not apply to ampoules stored after opening.

Release Date: Luckenwalde, March 2017

Signed:

Dr. Sabine Schröder Unit for Reference Materials

¹ Ampoules are overfilled to ensure a minimum 1 ml volume fill. We advise laboratories to use measured volumes of this

standard solution before diluting to the desired concentration.² The value is based on the results of analytical techniques, which calibration and verification was carried out with standards traceable to SI-units. The value is expressed on an "as is" basis.

The concentration with its uncertainty is valid in the range between 19 °C and 25 °C.

The identity is verified by data from international scientific literature.

Gravimetrically prepared using qualified balances calibrated annually by accredited calibration service. Calibration verification

performed daily prior to use utilizing weights traceable to SI via other mass standards. ³ The uncertainty "U" is the expanded uncertainty estimated in accordance with the Guide to the Expression of Uncertainty in Measurement (GUM). It is corresponding to a level of confidence of about 95 %. Standard uncertainties are indicated with "u".





LGC GmbH, Im Biotechnologiepark, TGZ II, D-14943 Luckenwalde, Germany 8 pages

Excellence through measurement



Verification of Concentration and Homogeneity			
Lot Number	Verified Concentration (mg/ml) % RSD - Homogeneity		
	Result Acceptance Criteria	Result Acceptance Criteria	
107226	1.025 ± 3 %	0.424 ≤ 3 %	
Concentration verified by HPLC			

Solution Standard Assay Parameters		External Calibrat	External Calibration (100 % amount)	
Analysis Method	HPLC			
Column:	Hypersil Gold C18, 5 μ m, 150 x 4.6 mm Number of Measurements: 6			
Injector:	Auto; 0.5 μl; 1.0 mg/ml in Acetonitrile			
Flow:	1.0 ml/min, 40 °C	Detector:	DAD, 200 nm	
Conditions:	mob. Phase A: Water + 0.1 % H_3PO_4 , mob. Phase B: Acetonitrile + 0.1 % H_3PO_4			
	0-8 min A/B 65/35, 8-11 min A/B to 20/80, 11-16 min A/B 20/80, 16-19 min A/B to 65/35, 19-25 min A/B 65/35 (v/v)			

Neat Material Data			
Product Name:	Ramelteon		
CAS Number:	196597-26-9		
Molecular Formula:	$C_{16}H_{21}NO_2$		
Molecular Weight:	259.34		
Compound Lot:	107224		
Test		Method	Result
Melting Point (DSC) (°C)*	SOP 06-038	116 °C
¹ H-NMR Spectrum*		SOP 06-053	conform / complies to structure
IR Spectrum*		SOP 06-036	conform / complies to structure
Mass Spectrum (ESI)	ł	SOP 06-022	conform / complies to structure
Assay by carbon titration ("as is")*		Elementary Analysis	99.95 %
The expanded uncertainty according to the assay is $U = 0.46$ % (about 95 % level of confidence using a coverage factor of k = 2).			

*: Validated method performed by ISO/IEC 17025 accredited testing lab

The assay of the neat material is verified by the 100 % method using HPLC, corrected with water (KFT) and residual solvents.





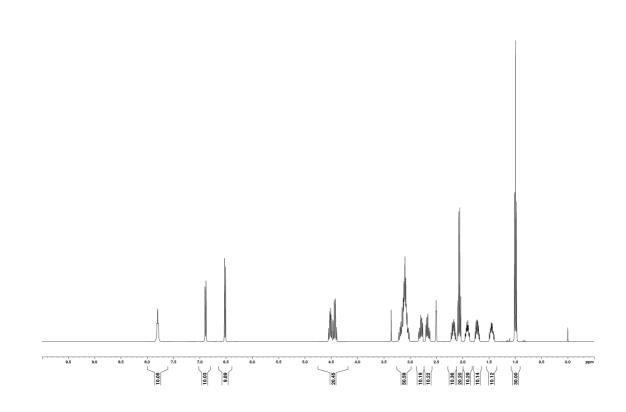
I. Identity

The identity of the reference substance (neat material) was established by the following analyses.

Ia. ¹H-NMR Spectrum

Conditions: 400 MHz, DMSO-d₆

The structure is confirmed with the signals of the spectrum and their interpretation.

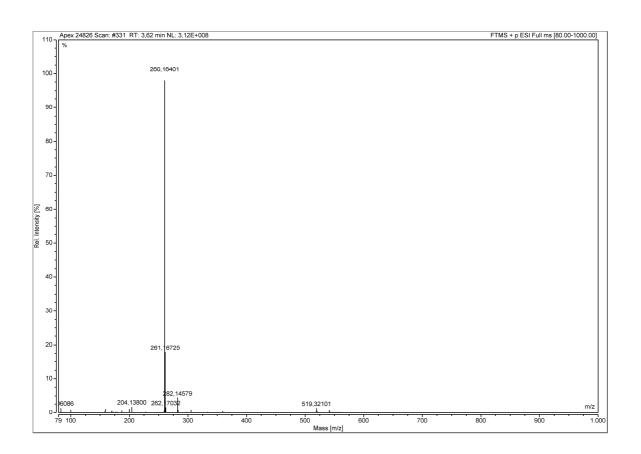






Ib. Mass Spectrum

Method: 3.5 kV ESI+; capillary temperature: 269 °C



Theoretical value: 260.16451

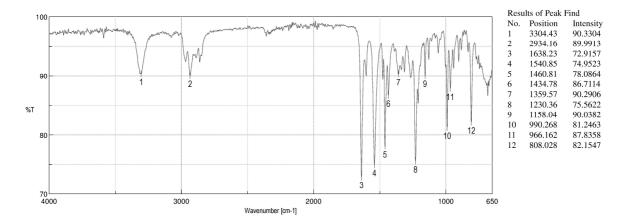
The signal of the MS spectrum is consistent with the theoretical value and its interpretation is consistent with the structural formula.





Ic. IR Spectrum

Method: attenuated total reflection fourier transform infrared (ATR-FTIR) spectroscopy



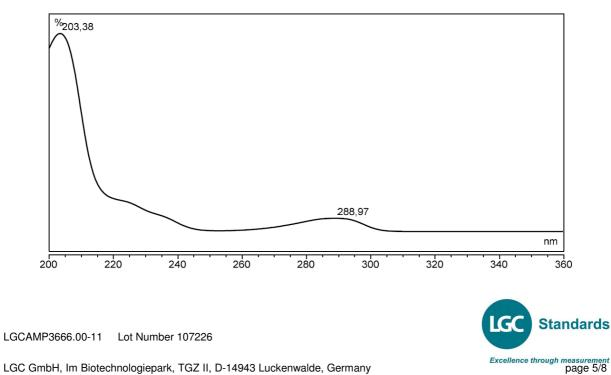
The signals of the IR spectrum and their interpretation are consistent with the structural formula.

Id. Melting Point (DSC)

116 °C

le. UV Spectrum

Method: HPLC (DAD-detection)



LGC GmbH, Im Biotechnologiepark, TGZ II, D-14943 Luckenwalde, Germany
© 2012 LGC limited. All rights reserved. LGC Standards is part of the LGC Group. LoGiCal is a registered trademark of LGC Standards GmbH



II. Assay by Elementary Analysis (Carbon Titration – neat material)

Method: percentage carbon found in relation to percentage carbon as calculated for molecular formula

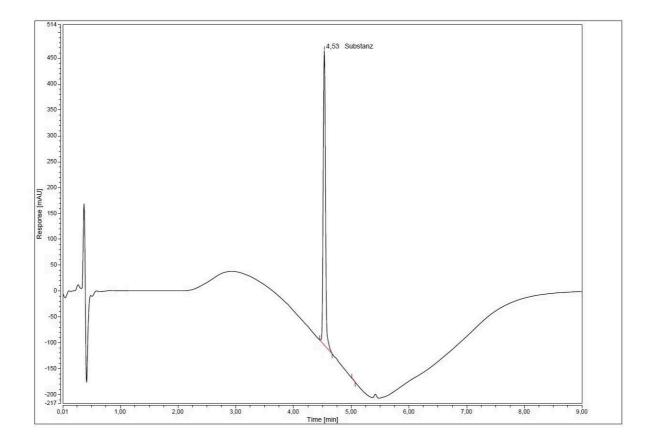
Results:

Arithmetic mean (n=3)99.95 % (mass fraction)Uncertainty U0.46 %

III. Purity

Illa. High Performance Liquid Chromatography (HPLC)

The purity of the reference substance (neat material) was analysed by high performance liquid chromatography (HPLC).







Area Percent Report - Sorted by Signal

Pk #	Retention Time	Area	Area %	
1	4.532	26.286	99.91	
2	5.012	0.024	0.09	
Totals		26.310	100.00	

For the calculation the system peaks were ignored. The content of the analyte was determined as ratio of the peak area of the analyte and the cumulative areas of the purities, added up to 100 %.

HPLC Conditions:

Column:	Conditions:	Detector:	Injector:
Cortecs UPLC C18+	0.5 ml/min, 40 °C	DAD	Auto
1.6 μm, 75 x 2.1 mm	 0-1 min Water/Acetonitrile 98/2 1-4 min Water/Acetonitrile to 2/98 4-5 min Water/Acetonitrile to 98/2 5-9 min Water/Acetonitrile 98/2 (v/v); 0.1 % HCOOH 	200 nm	2 μl; 0.048 mg/ml in Water/Acetonitrile 50/50 (v/v)

Results: Arithmetic mean (n=3) 99.91 %

IIIb. Water Content

Method: coulometric Karl Fischer titration

Results:

Arithmetic mean (n=3) 0.06 % (mass fraction)





IIIc. Residual Solvents

Method: ¹H-NMR

No significant amounts of residual solvents were detected (< 0.05 %).

IV. Stability and Homogeneity

Accelerated stability studies indicate no significant instability. The given validity period is based on this data. This is backed up by historical data over the range of several years for the neat substance. Homogeneity assured by validated process of preparation (incl. ampoulation), verified by homogeneity testing (HPLC).

V. Further Information

General

For laboratory use only. Not suitable for human or animal consumption.

This material conforms to the characteristics of a primary standard as described within ISO Guide 30 (Terms and definitions used in connection with reference materials).

The certified values quoted in this certificate are LGC's best estimate of the true values within the stated uncertainties and based on the techniques described in this certificate.

Handling of the RM

Before usage of the RM, it should be allowed to warm to room temperature. The concentration with its uncertainty is guaranteed in the range between 19 °C and 25 °C. The uncertainty accounts for the temperature-dependent density in this range.

Quality Control Assessment

The product quality is controlled by regularly performed quality control tests (retests).

